Henry Lorenzen Chair Oregon

Bill Bradbury Oregon

Phil Rockefeller Washington

> Tom Karier Washington



W. Bill Booth Vice Chair Idaho

James Yost Idaho

Pat Smith Montana

Jennifer Anders Montana

August 2, 2016

MEMORANDUM

TO: Council members

FROM: Charlie Grist, Manager, Conservation Resources

SUBJECT: Briefing on Energy Efficiency Momentum Savings

BACKGROUND:

Presenter: Carrie Cobb, Energy Efficiency Planning, Bonneville Power Administration

Summary: The Seventh Power Plan (and prior plans) include energy efficiency

targets, but are agnostic as to how the savings are achieved. Most of the regional focus is on savings achieved through and funded by utility programs and NEEA initiatives. However, there can be significant energy efficiency that is achieved in addition to the utility-funded programs, but still included in the plan targets. For example, any codes and standards not accounted for in the Plan's load forecast help achieve regional energy efficiency goals. The associated savings not counted by the programs are collectively called "momentum" savings. This presentation will provide the

definition of and context for of momentum savings.

Ms. Cobb will provide information that will lead to a solid understanding of

momentum savings and how they are estimated.

Relevance: Early forecasts from BPA indicate that momentum savings are anticipated

to comprise a significant portion of the Seventh Plan achievements. It is important to understand how these savings are calculated and to verify these savings are a real part of the regions' energy efficiency resource. Workplan: A.1.1 Conservation

Background: The most recent Regional Conservation Report was presented to the

Council in <u>November 2015</u>. This report included savings all sources including momentum savings for the 2010-2014 period. Also, at the <u>July 2016</u> Council meeting, BPA showed significant expected achievements from momentum savings for the 2016-2021 period, especially in the later

years of this action plan period.

More Info: Attached is a one-page handout prepared by BPA that provides a high-

level overview of momentum savings.

BPA has a web site that includes presentations and information regarding momentum savings. The first item on the web page is a five-minute

summary video that provides a good definition.

https://www.bpa.gov/EE/Utility/research-archive/Pages/Momentum%20Savings.aspx

momentum savings



What are Momentum Savings?

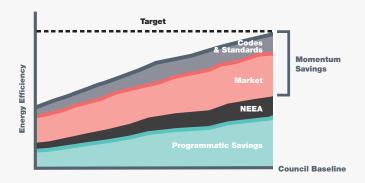
Momentum Savings are all energy savings above the Council plan baseline but not purchased by utilities' energy efficiency programs or NEEA investment.

Utility incentives help direct consumers towards more energy efficient products and services. Over time, those incentives have built momentum in market demand as well as created a more robust supply infrastructure, making energy efficient products and services easier to find and purchase.

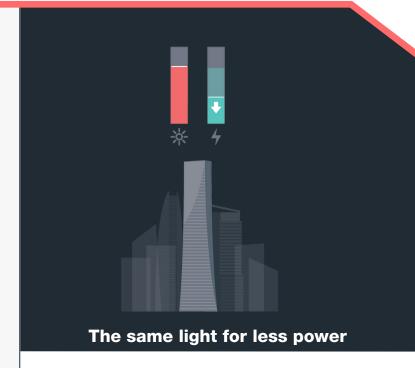
Where do Momentum Savings come from?

Momentum Savings can be found in all the same places as their programmatic counterparts. Every day, at every level of the supply chain, energy savings are created when people choose more energy efficient options. Some of these have been incentivized by utility programs. Others may not be directly attributed to energy efficiency programs, but are often the long term result of successful efficiency programs and the efficiency infrastructure these programs have built.

We categorize Momentum Savings into two known forces. New codes and standards that go into effect after the Council baseline is set and shifts in market demand.

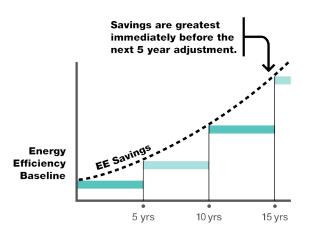


Visit our website www.bpa.gov/goto/MomentumSavings to learn more



The Northwest Power and Conservation Council Baseline

The Council baseline is adjusted approximately every five years to provide a snapshot of the current level of energy efficiency in the market. As time goes on, energy savings grow as new products or services become available and the market shifts towards more energy efficient options. The baseline is then adjusted to reflect the growth in energy savings and the cycle begins anew as programs shift their focus to take on greater efficiency challenges over the next five years.



Council Baseline Adjusts Approximately Every 5 Years

IMOIMENTUIVI SAVINGS

A STORY OF FAST MOVING MARKETS



Carrie Cobb Market Research Lead





EFFICIENCY POWER

PLANT



A power plant that resides in millions of



PROGRAMS

MARKET INDUCED

MARKET TRANSFORMATION (NEEA)

CODES AND STANDARDS

MOMENTUM SAVINGS

CRITERIA







Not directly paid for by programs and not included in NEEA's net market effects

Cost-effective

Relative to a frozen baseline

INSTALLED STOCK

WHAT'S THERE NOW





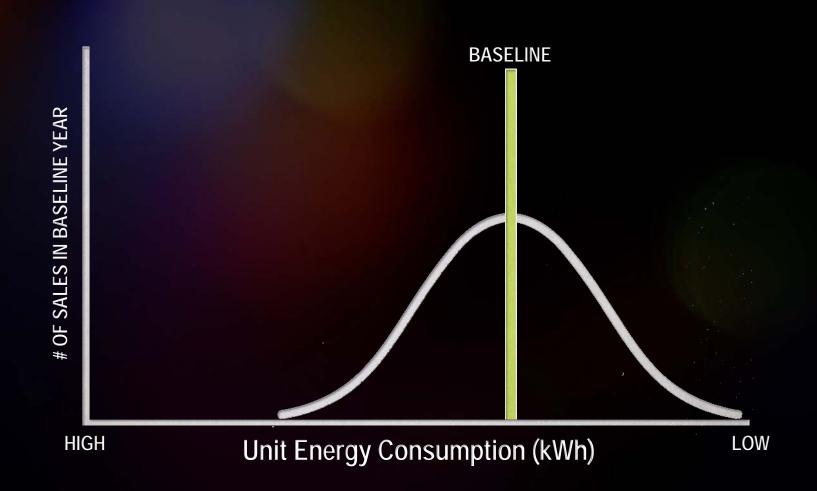
PRODUCT FLOW

AND HOW THAT'S CHANGING



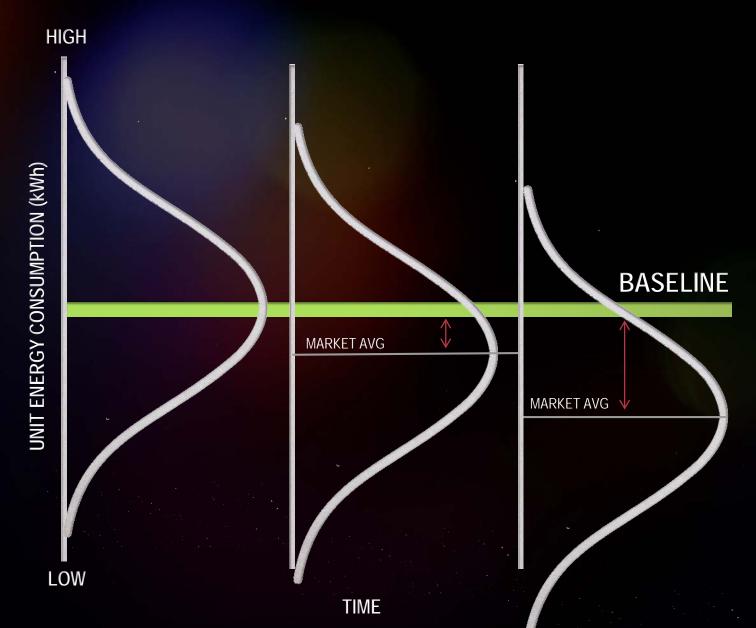


PRODUCT FLOW BASELINE





CHANGES OVER TIME



LICHTING





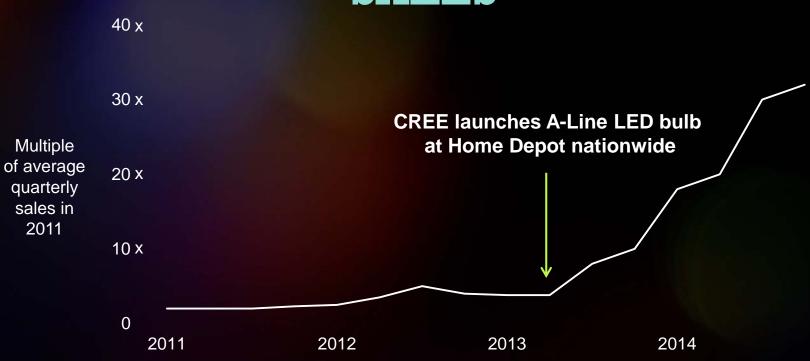


Technology



Regulation

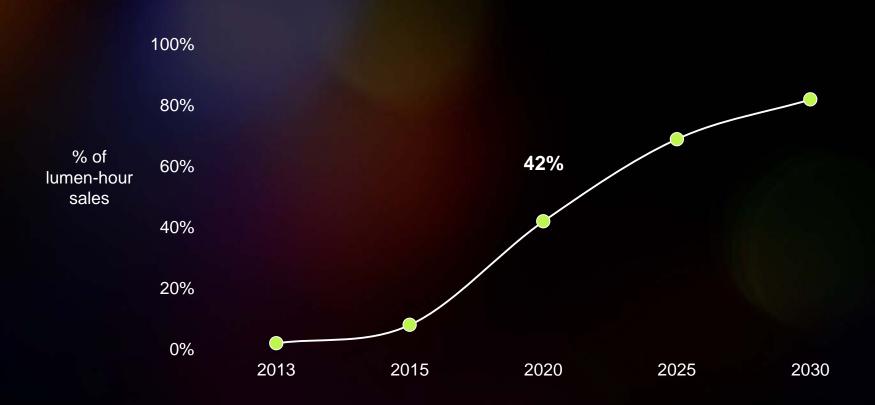
GROWTH IN NATIONAL LED SALES





FUTURE LED MARKET SHARE

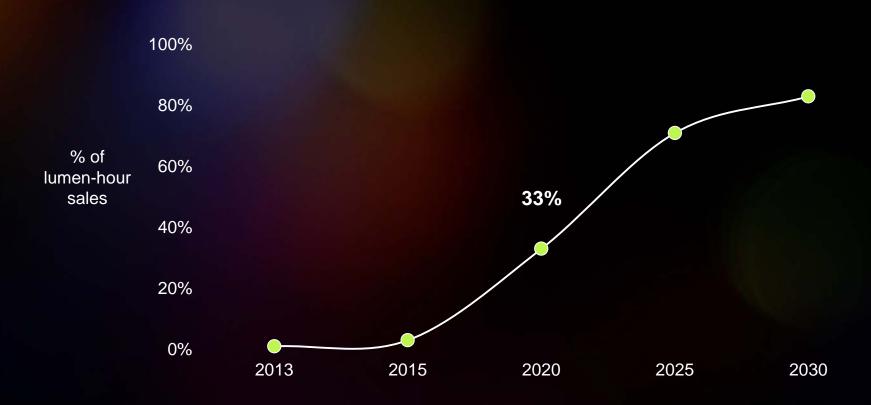
COMMERCIAL SPACE



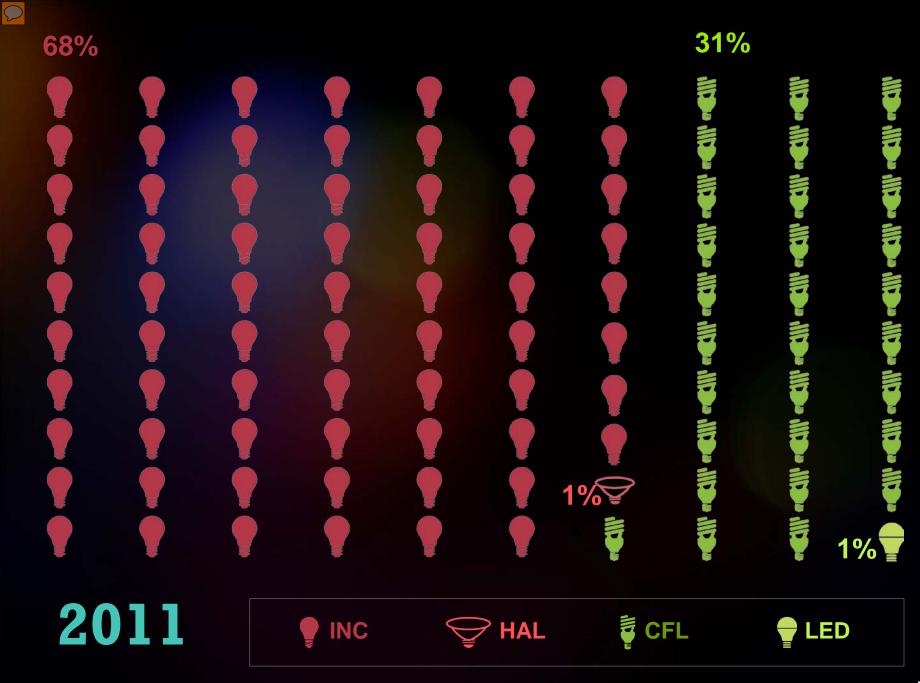
U.S. DOE 2014

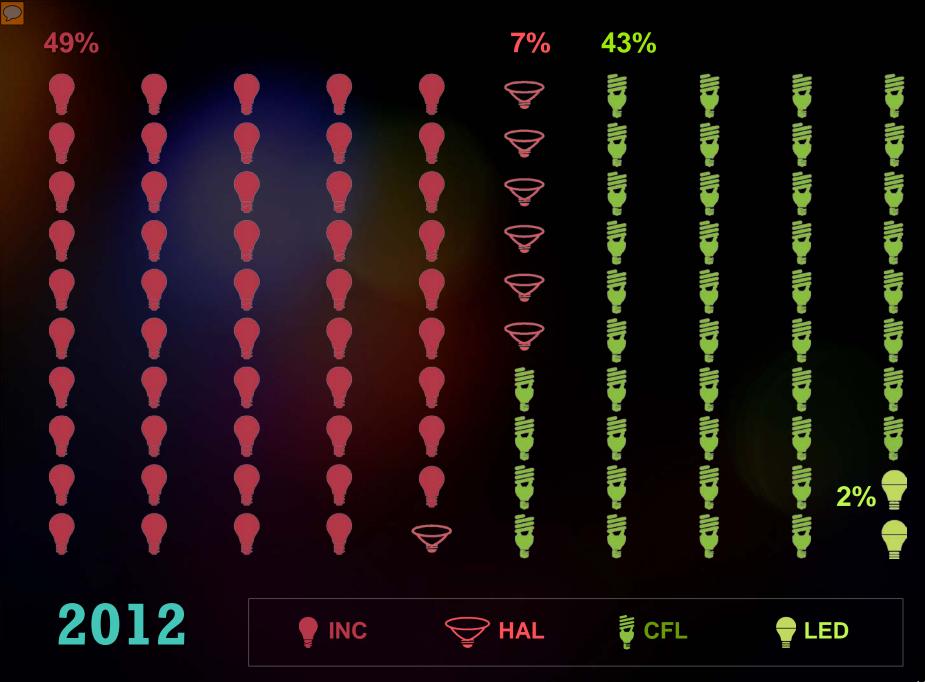
FUTURE LED MARKET SHARE


RESIDENTIAL SPACE

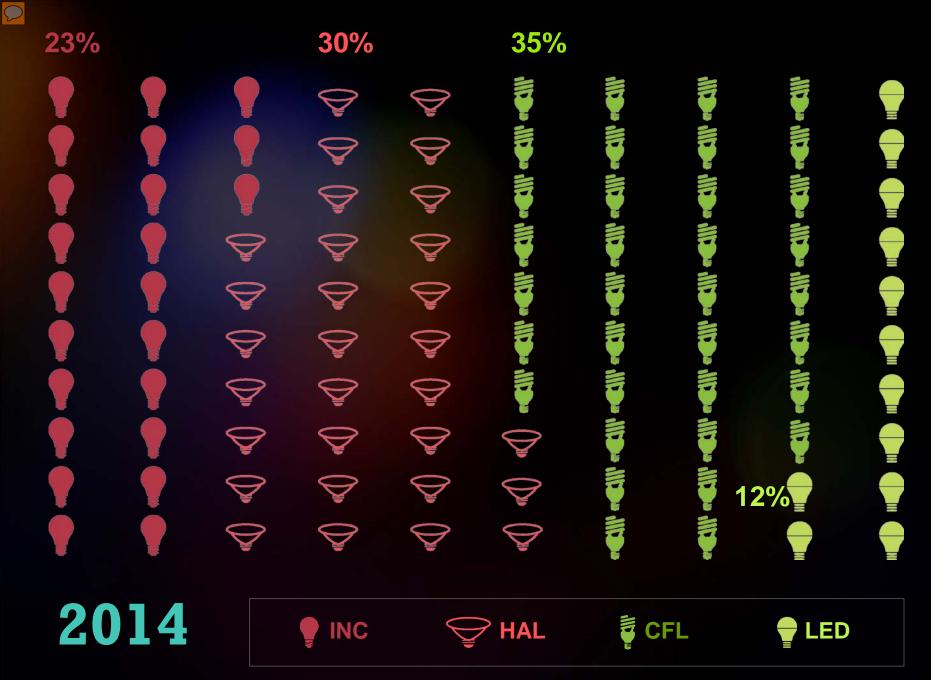



U.S. DOE 2014



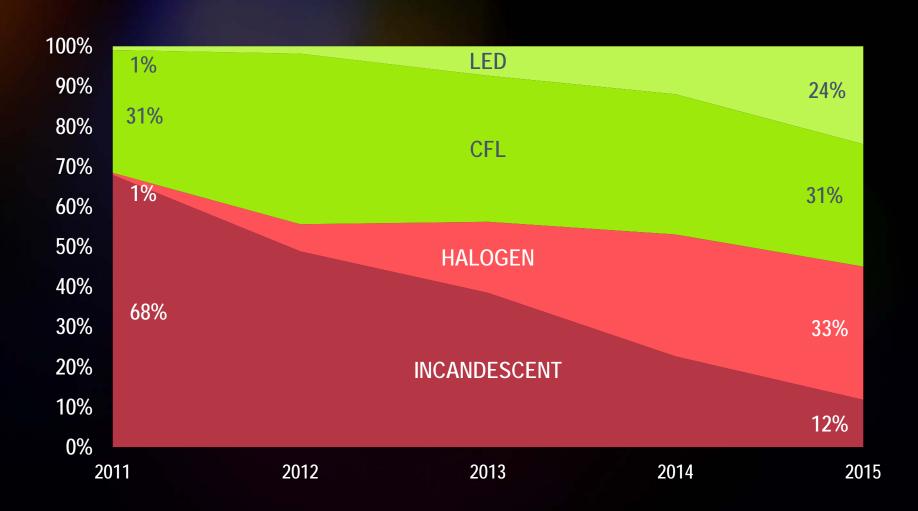







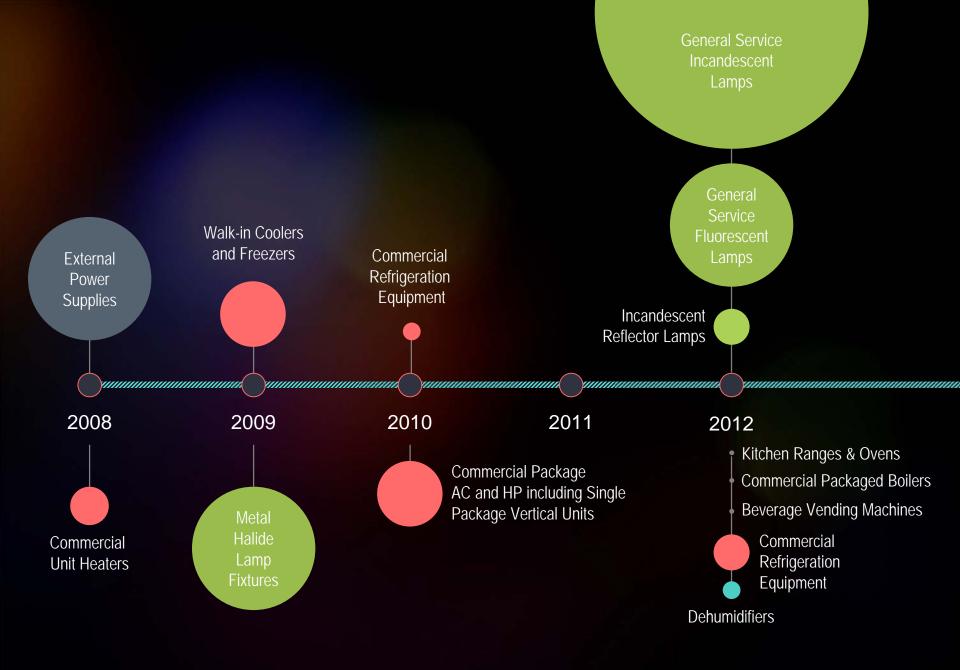


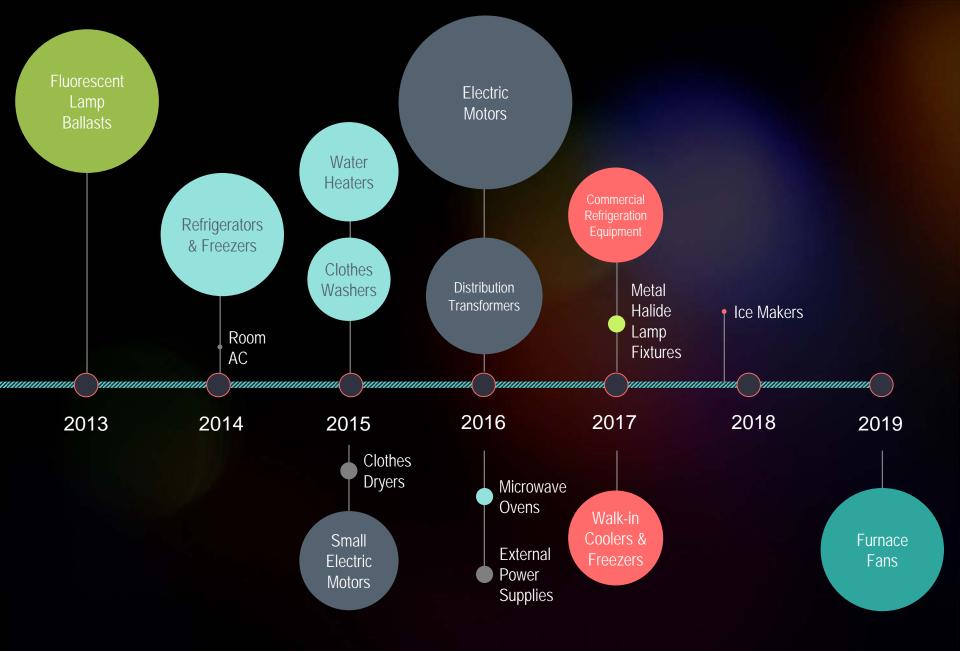







APPLIANCE STANDARDS

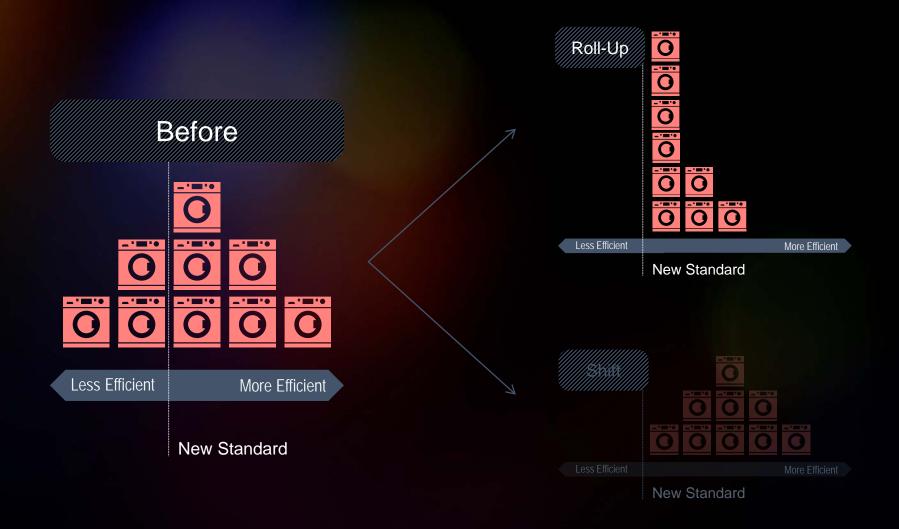




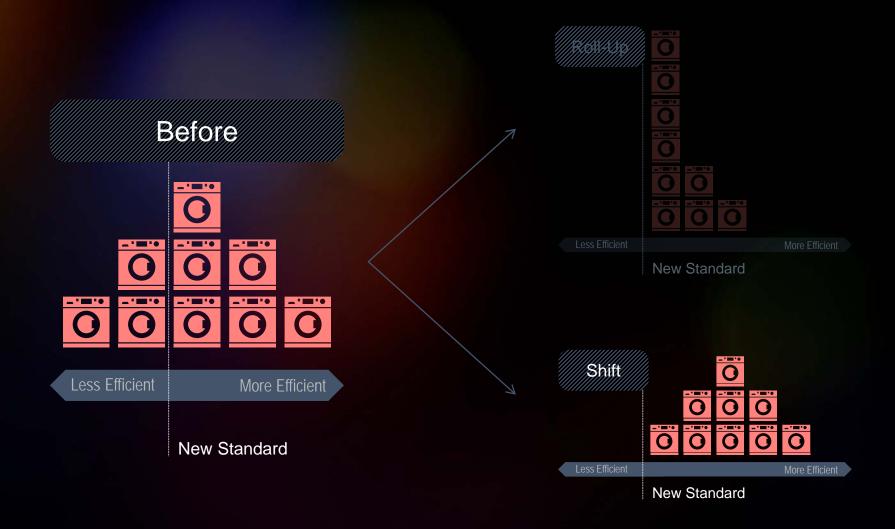




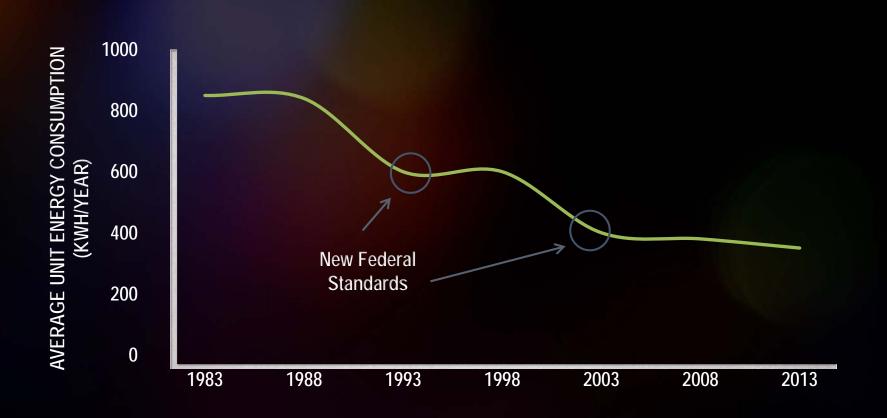
Efficiency Mix Impacts



Efficiency Mix Impacts









Supporting REGIONAL TECHNICAL FORUM Baselines



CHANGED SAVINGS

400/0



RESOURCES

AND SAY NO TO SOME THINGS

IDENTIFY PROGRAM

OPPORTUNITIES

