Joan M. Dukes Chair Oregon

Bruce A. Measure Montana

> James A. Yost Idaho

W. Bill Booth Idaho



Rhonda Whiting Vice-Chair Montana

Bill Bradbury Oregon

Tom Karier Washington

Phil Rockefeller Washington

March 6, 2012

MEMORANDUM

TO: Power Committee members

FROM: John Fazio, Senior Power System Analyst

SUBJECT: Assumptions used for Adequacy Assessments

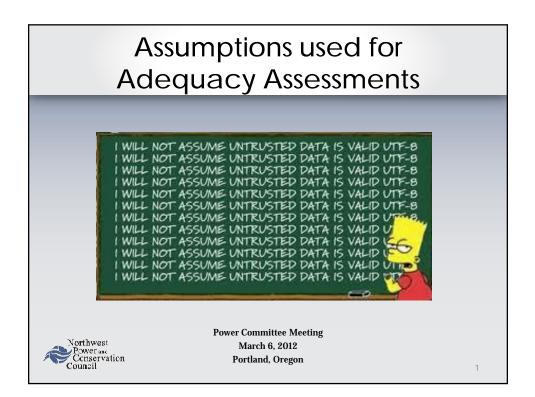
In December of 2011, the Council adopted a revised resource adequacy standard for the Pacific Northwest. For the power supply to be deemed adequate, the likelihood of having to take serious measures to avoid a shortfall must be 5 percent or less. This metric, known as the loss-of-load probability (LOLP), is very sensitive to certain assumptions regarding the power supply. The Council tasked the Resource Adequacy Forum with identifying and updating these key assumptions, which include,

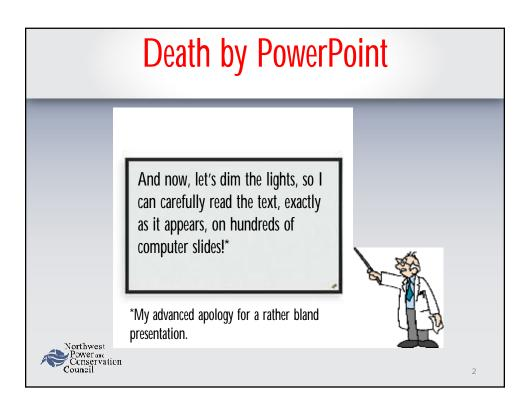
- In-region and out-of-region market supply
- Market access and transmission constraints
- Borrowed hydro (water below the drafting rights rule curve)
- Wind generation
- Conservation
- Emergency actions (referred to as standby resources)
- How to include load and conservation uncertainty

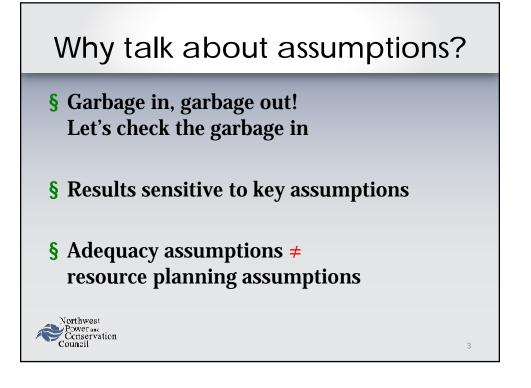
During winter, all NW independent power producer (IPP) resources (about 3500 MW) are assumed to be available along with about 3200 MW of out-of-region supply. During summer, both IPP resources and the SW market are limited to1000 MW each, however, the SW market is further limited to be available only during off-peak hours. No market "friction" or transmission constraints are modeled at this time. Borrowed hydro is limited to a maximum of 1000 MWa per month, a value that will not affect winter flow requirements for Chum or April refill probabilities. Wind generation is modeled by drawing from a 40-year set of synthetic hourly capacity factors, which are multiplied by the installed capacity. Conservation levels reflect the expected amounts from the 6th power plan. Standby resources are limited to demand side actions or generating resources that are contractually available to utilities and are not intended to be used often or for very long when they are called into action. Uncertainties in load and conservation achievement will be used to delineate between the yellow and green alert status, that is, if the LOLP including higher loads and less conservation is greater than 5% then the status is yellow.

All of these assumptions are pending approval of the Forum's steering committee.

q:\tm\council mtgs\2012\march\p01_adequacy assumptions cm.docx







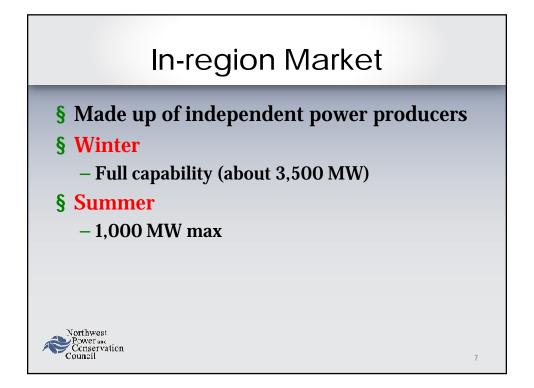


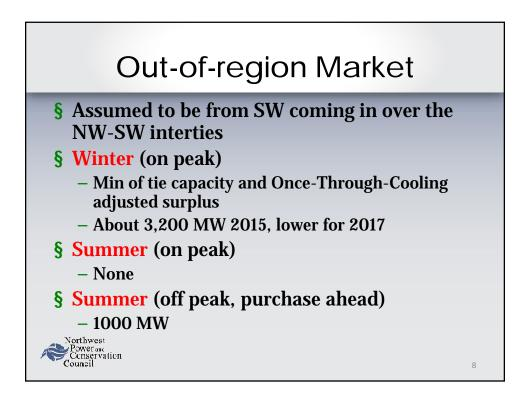
Adequacy Assessment ≠ Resource Planning

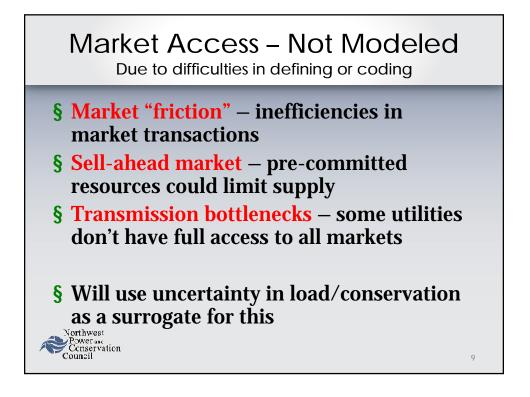
- § Adequacy Assessment = early warning should resource development fall short
- § Resource Planning = acquisition strategy that produces an adequate, efficient, economical and reliable power supply
- § Adequacy assessment is a part of resource planning

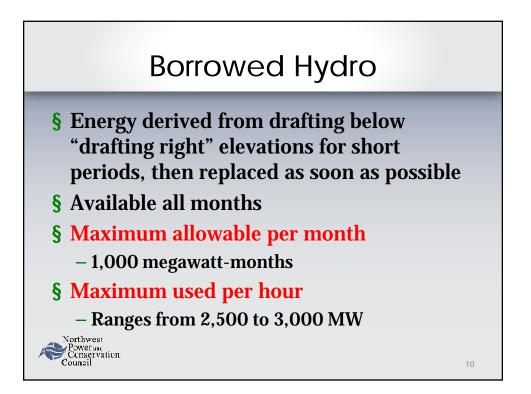
Power and Conservation Jouncil











11



- **§ 40 synthetic wind-year profiles**, each profile contains 8,760 capacity factors that represent how wind would operate
- § Currently using historic 2008-10 data from BPA wind fleet
- **§** Future work to adjust for extreme temperatures
- § Need to develop wind profiles for other sites

Northwest Power and Conservation Council

Thermal Resources and Conservation

- **§** Thermal resources
 - Existing
 - Expected to be operational by the study date

§ Conservation

- 6th plan expected level by study date
- Built into the hourly load profiles



13

14



- § Resources or demand side actions
- **§** Contractually available to utilities
- **§** Not designed to be used often
- § Very small amounts

Northwest Power and Conservation Council

- Energy is about 160,000 MW-hour/year based on a max of 400 operating hours
- Capacity 600 to 700 MW

Uncertainty in Loads and Conservation

- § Economic load growth and conservation assumptions are essentially point forecasts
- **§** How can we address the uncertainty in these values?
- **§** Solution = use the range of uncertainty to delineate between the red, yellow and green status for the power supply
- **§** Calculate LOLP₁₁, which is the LOLP assessed with higher loads and lower conservation Vorthwest Power and Conservation Council

